

# PRODUCT BOOK : Essential Information for RESULV/HV

9<sup>th</sup> Apr, '19 (V1.3)

# LG Chem RESU Product Guide

### 2019.04.09

Rev	Date	Writer	<u>Updates</u>
			RESU LV Compatible Inverter List Updated(to ver7.9)
Ver1.3	2019.04.09	Max Im	RESU HV Compatible Inverter List Updated(to ver1.3)
			RESU HV Charging Caution Letter Deleted
			Deep Discharged Battery & Charging Caution Letter added

# About this product book

This product book includes essential information for RESU Low Voltage (LV) and High Voltage (HV) battery products. The information included in this product book is accurate at the time of publication. However, the product specifications are subject to change without prior notice. If changes occur, LG Chem will share the updated product book to our RESU Partners.

# Contents

1. Compatible Inverter List	
0.1 About this product book 0.2 Contents	
0.0 Document revision history	

· · · · ·	
1.1 RESU LV Compatible Inverter List (v7.9)	
1.2 RESU HV Compatible Inverter List (v1.3)	

# 2. Introduction for RESU new products

2.1	RESU13 Introduction	
2.2	RESU7H(Type-C) Introduction	

### 3. Datasheet

3.1 RESU	LV		
3.1.1	RESU3.3 Datasheet		
3.1.2	RESU0.5 Datasneet		
3.1.3	RESU10 Datasheet		
3.1.4	RESU13 Datasheet		
3.2 RESU	HV		47
3.2.1	RESU7H(Type-R) Datasheet		
	RESU7H(Type-C) Datasheet		
	RESU10H(Type-R) Datasheet		
	RESU10H(Type-C) Datasheet		
4. Deep Dis	charged Battery & Charging	Caution Letter	

# 1. Compatible Inverter List



### 1.1 Compatible storage Inverters with RESU LV (v7.9)

All RESU installations require a compatible inverter.

Using a non-approved inverter will void the warranty provided by LG Chem.

See below important instructions when installing and using RESU LV.

- 1) Battery inverters should operate in On-Grid only. (Not in Off-Grid)
- 2) For On-Grid applications where Back-up mode may be sometimes utilized the backed
- up circuits and inverters AC draw must not exceed the battery current limit specifications.

Following list of Inverters are currently compatible with LG Chem home battery, RESU LV Series.

Inverter		Battery					
Manufacturer	Model	Software Version*	RESU3.3 (3kW)	RESU6.5 (4.2kW)	RESU10 (5kW)	RESU13 (5kW)	Remark
	Sunny Island 3.0M(EU)	3.110	0	0	0		*Cannot use in Back-up Mode
SMA	Sunny Island 4.4M(EU)	- 1.02.10.R	0	0	0	0	*Cannot use in Back-up Mode
	Sunny Island 6.0H(EU)		0	0	0	0	*Exclusively, RESU13 can be used in Back-up Mode
	SH5K SH5K+	SH5K_V11_V1_A SH5K-V13_FW_V13	0	0	0		*Can use in Back-up Mode
SUNGRØW	SH3K6 SH4K6 SH5K-20	SH3K6-V11_FW_V28 SH4K6-V11_FW_V28 SH5K-20_FW_V57	0	0	0	0	under the condition 2) above
SOLAX	SK-SU5000E SK-SU3700E SK-SU3000E SK-TL5000E SK-TL3700E SK-TL3000E	Inverter_M V2.15 Charger_28035_M_2.23	0	0	0	0	*Can use in Back-up Mode under the condition 2) above
Ingeteam	ISS1Play 3TL ISS1Play 3 with Transformer	FW : ABH1002_F1 DFW : ABH1003_H D.BOOT : ABH100	0	0	0		*Can use in Back-up Mode under the condition 2) above
victron	MultiPlus 48/3000/35	CCGX S-v1.72-recover	0	0	0		*Can use in Back-up Mode under the condition 2) above
	GW3048D-ES GW3648D-ES GW5048D-ES	FW : 15158 App : V3.6.0	0	0	0	0	
GOODWE	GW3048-EM GW3648-EM GW5048-EM	FW : 05058 App : V3.6.0	0	0	0	0	*Can use in Back-up Mode under the condition 2) above
	GW3600S-BP GW5000S-BP	FW : 04048 App : V3.6.0		0	0	0	
<i>Ø</i> selectronic	SPMC481 SPMC482	SP Link : 11.15.7006	0	0	0	0	*Exclusively, can use in Off-Grid

\* Only compatible with the software versions which are mentioned above.

\* More compatible inverters will be added.

# 1. Compatible Inverter List



### 1.2 Compatible storage Inverters with RESU HV (v1.3)

All RESU installations require a compatible inverter. Using a non-approved inverter will void the warranty provided by LG Chem. See below important instructions when installing and using RESU HV.

- 1) Battery/Hybrid inverters should operate in On-Grid only. (Not in Off-Grid)
- 2) For On-Grid applications where Back-up mode may be sometimes utilized, the backed up circuits and inverters AC draw must not exceed the battery current limit specifications.

Inverter			Battery				
Durand	Madal	0.4	RESU7H		RESU10H		Remark
Brand	Model	Software Version*	Туре С	Type R	Туре С	Type R	
	Sunny Boy Storage 2.5	2.4.19.R or above	0		0		- Cannot use in Back-up Mode
SMA	Sunny Boy Storage 3.7 Sunny Boy Storage 5.0 Sunny Boy Storage 6.0	1.50.10.R or above	0		0		- Can use in Back-up Mode - SPS(Secure Power Supply) mode is supported
	Sunny Boy Storage 3.8 – US Sunny Boy Storage 5.0 – US Sunny Boy Storage 6.0 – US	1.50.10.R or above	0		0		- Can use in Back-up Mode - SPS(Secure Power Supply) mode is supported
	SE5000-RWS / SE6000-RWS (EU)			0			
	SE7600A-USS2 / SE3800A-USS2 (US)	3.2150 or above				0	- Can use in Back-up Mode
solar <mark>edge</mark>	SE5000-RWS2 / SE6000-RWS2 (EU)	3.2150 or above				0	<ul> <li>RESU10H can be expanded up to 2 units</li> </ul>
	SE5000-AUS2 / SE6000-AUS2 (AU)			0		0	
	SE2000H ~ SE10000H with SESTI-S4	3.2186 or above		0		0	- Cannot use in Back-up Mode
Fronius	Symo Hybrid 3.0-3-S Symo Hybrid 4.0-3-S Symo Hybrid 5.0-3-S	1.9.2-1 or above		0		0	- Cannot use in Back-up Mode
	*Inverter S/W(for Disconnect switch appli	ed RESU HV Battery)	will be a	vailable	within A	pril.	
	SUN2000L- 2KTL (EU/AU) SUN2000L- 3KTL (EU/AU) SUN2000L- 3.68KTL (EU/AU) SUN2000L- 4KTL (EU/AU) SUN2000L- 4.6KTL (EU/AU) SUN2000L- 5KTL (EU/AU)	V100R001C00SPC 312 or above		0		0	- In case of RESU10H, Charge/Discharge Power is limited to 3.5kW
HUAWEI	SUN2000-3.8KTL-USL0 (NA) SUN2000-5KTL-USL0 (NA)	V100R001C10SPC 103B044				0	<ul> <li>Can use in Back-up Mode only with PV in operation under rated power</li> <li>In case of RESU10H, Charge/Discharge Power is limited to 3.5kW</li> </ul>
	SUN2000-7.6KTL-USL0 (NA) SUN2000-9KTL-USL0 (NA) SUN2000-10KTL-USL0 (NA) SUN2000-11.4KTL-USL0 (NA)	or above					- Can use in Back-up Mode only with PV in operation under rated power

% Only compatible with the software versions which are mentioned above. More compatible inverters will be added. April, 2019

# 2. Introduction for RESU new products



### 2.1 RESU13 Introduction



- ✓ "Back-up" functionality supported
- ✓ Compatible with
   SMA (SI4.4M & SI6.0H),
   Sungrow (SH3K6 , SH4K6 & SH5K-20),
   GoodWe (ES-Series) and more brands to be added
- $\checkmark\,$  Wall mounted as well as stand type installation
- ✓ Expandable up to 2 units in parallel for a total capacity of 26kWh with one inverter (by RESU Plus)

RESU13 is not allowed to be expanded
with the other models(RESU3.3/6.5/10) by RESU Plus, but only with RESU13

RESU13				
P/N	EH048252P3S1			
Width	452 mm			
Height	626 mm			
Depth	227 mm			
Weight <sup>1)</sup>	98.5kg			

1) A battery pack's weight may vary slightly.

Electrical Characteristics		
Nominal voltage		51.8 V
Operating voltage range		42~58.8 V
Nominal Capacity		252 Ah
Total Energy		13.1kWh
Usable Energy		12.4kWh(Depth of Discharge 95%)
Maximum power		5kW
Peak power for 3 seconds		7kW
Peak current for 3 seconds		166.7 A
Peak power for 3 seconds in backu	p mode	11kW for 3sec.
Peak current for 3 seconds in back	up mode	261.9 A
Battery round-trip efficiency(0.3C, 2	25°C)	95%
Expected lifetime at 25°C/77°F		More than 10 years
Communication Interface		CAN 2.0 B
Operating Conditions		
Installation Location		Indoor / Outdoor (Stand / Wall)
Operating Temperature(Recommer	nded)	-10 to 50°C(15 to 30°C)
Humidity		5% to 95%
Altitude		Max. 6,562ft (2,000m)
Cooling Strategy		Natural Convection
Certification		
Safety	Cell	UL1642
	Battery Pack	CE / RCM / TUV(IEC 62619) / FCC
EMC	-	IEC61000-6-1 , IEC61000-6-3
Hazardous Materials Classification		Class 9
Transportation		UN38.3
Ingress Rating		IP55

# 2. Introduction for RESU new products



### 2.2 RESU7H(Type-C) Introduction



- ✓ Compatible with SMA Sunny Boy Storage 2.5 and new Sunny Boy Storage 3.7/5.0/6.0
- ✓ It can be installed with SMA Sunny Boy Storage inverter for the existing PV system.
- ✓ Wall mounted, compact design

RESU7H				
P/N	EH111063P3S3			
Width	744 mm			
Height	907 mm			
Depth	206 mm			
Weight <sup>1)</sup>	87.0kg			

1) A battery pack's weight may vary slightly.

Electrical Characteristics		
Total Energy Capacity <sup>1)</sup>		7.0 kWh @25°C (77°F), Beginning of Life
Usable Energy Capacity <sup>1)</sup>		6.6 kWh @25°C (77°F)
Battery Capacity		63 Ah
Voltage Range	Charge	468 to 550 V <sub>DC</sub>
	Discharge	430 to 507 V <sub>DC</sub>
Absolute Max. Voltage		570 V <sub>DC</sub>
Max. Charge/Discharge Current		7.5A@467V / 8.1A@427V
Max. Charge/Discharge Power <sup>2)</sup>		3.5kW
Peak Power (only discharging) <sup>3)</sup>		5kW for 10 sec.
Peak Current (only discharging)		11.6A@430V for 10 sec.
Communication Interface		CAN
DC Disconnect		Circuit Breaker, 25A, 600V rating
Connection Method		Spring Type Connector
Operating Conditions		
Installation Location		Indoor / Outdoor (Stand / Wall)
Operating Temperature(Recommend	ded)	-10 to 45°C(15 to 30°C)
Humidity		5% to 95%
Altitude		Max. 6,562ft (2,000m)
Cooling Strategy		Natural Convection
Noise Emission		< 40 dBA
Certification		
Safety	Cell	UL1642
	Battery Pack	CE / RCM / TUV(IEC 62619)
Emissions	-	FCC
Hazardous Materials Classification		Class 9
Transportation		UN38.3
Ingress Rating		IP55

### 3.1 RESU LV (48V)

### 3.1.1 RESU3.3 (v1.9)

#### Features

RESU3.3 battery pack, designed for photovoltaic systems, can be easily connected with other models to expand its energy capacity. With RESU Plus, RESU3.3/6.5/10 can be "cross-connected" with each other.

- RESU Plus is an expansion kit specially designed for 48V models. Number of expandable battery units : up to 2EA
  - Easy and Flexible installation
    - : Easy to wall mount or install on floor
    - : Wide range of inverters available
  - □ Proven Safety and 10 year warranty
  - Compact size and space saving



Dimensions	Width Height	452 mm (17.8") 401 mm (15.8")
	Depth	120 mm ( 4.7")
Weight		31 kg (68.3lbs)



# 3.1 RESU LV (48V)

3.1.1 RESU3.3 (v1.9)

#### **Electrical Characteristics**

Total Energy Capacity	3.3 kWh
Usable Energy Capacity <sup>1)</sup>	2.9 kWh
Battery Capacity	63 Ah
Voltage Range	42.0 to 58.8 V <sub>DC</sub>
Nominal Voltage	51.8 V <sub>DC</sub>
Max. Charge/Discharge Current	71.4A
Peak Current <sup>2)</sup>	78.6A for 3 sec.
Max. Charge/Discharge Power <sup>3)</sup>	3.0kW
Peak Power <sup>2)</sup>	3.3kW for 3 sec.
Battery Pack Round-Trip Efficiency	>95% (under specific condition)
Communication Interface	CAN 2.0B
DC Disconnect	Circuit Breaker, Contactor, Fuse

#### **Operating Conditions**

Installation Location	Indoor / Outdoor (Stand / Wall-Mounted)
Operating Temperature	-10 to 50°C
Operating Temperature (Recommended)	15 to 30°C
Storage Temperature	-30 to 60°C : ~7 days -20 to 45°C : ~ 6 months
Humidity	5% to 95%
Altitude	Max. 2,000m
Cooling Strategy	Natural Convection

#### Certification

Safety	Cell	UL1642
	Battery Pack	CE / RCM / FCC / TUV (IEC 62619) / UL1973
EMC		IEC61000-6-1, IEC61000-6-3
Hazardous Materials Classification		Class 9
Transportation		UN38.3
Ingress Rating		IP55

\* Test Conditions - Temperature 25°C, at the beginning of life

Total Energy is measured under specific condition from LGC(0.3CCCV/0.3CC)

1) Value for Battery Cell Only (Depth of Discharge 90%). Actual usable energy at the AC output may vary by condition, such as the inverter efficiency and temperature.

2) Peak Current excludes repeated short duration (less than 3 sec.) of current pattern.

3) LG Chem recommends 1.1kW for maximum battery lifetime.



### 3.1 RESU LV (48V)

### 3.1.2 RESU6.5 (v2.6)

### Features

RESU6.5 battery pack, designed for photovoltaic systems, can be easily connected with other models to expand its energy capacity. With RESU Plus, RESU3.3/6.5/10 can be "cross-connected" with each other.

RESU Plus is an expansion kit specially designed for 48V models. Number of expandable battery units : up to 2EA

Easy and Flexible installation

- : Easy to wall mount or install on floor
- : Wide range of inverters available

□ Proven Safety and 10 year warranty

 $\hfill\square$  Compact size and space saving



	Width	452 mm (17.8'')	
Dimensions	Height	656 mm (25.8")	
	Depth	120 mm ( 4.7")	
Weight		52 kg (114.6lbs)	



### 3.1 RESU LV (48V)

3.1.2 RESU6.5 (v2.6)

#### **Electrical Characteristics**

Total Energy Capacity	6.5 kWh
Usable Energy Capacity <sup>1)</sup>	5.9 kWh
Battery Capacity	126 Ah
Voltage Range	42.0 to 58.8 V <sub>DC</sub>
Nominal Voltage	51.8 V <sub>DC</sub>
Max. Charge/Discharge Current	100A
Peak Current <sup>2)</sup>	109.5A for 3 sec.
Max. Charge/Discharge Power <sup>3)</sup>	4.2kW
Peak Power <sup>2)</sup>	4.6kW for 3 sec.
Battery Pack Round-Trip Efficiency	>95% (under specific condition)
Communication Interface	CAN 2.0B
DC Disconnect	Circuit Breaker, Contactor, Fuse

#### **Operating Conditions**

Indoor / Outdoor (Stand / Wall-Mounted)
-10 to 50°C
15 to 30°C
-30 to 60°C : ~7 days -20 to 45°C : ~ 6 months
5% to 95%
Max. 2,000m
Natural Convection

#### Certification

Safety	Cell	UL1642
	Battery Pack	CE / RCM / FCC / TUV (IEC 62619) / UL1973
Emissions		IEC61000-6-1, IEC61000-6-3
Hazardous Materials Classification		Class 9
Transportation		UN38.3
Ingress Rating		IP55

\* Test Conditions - Temperature 25°C, at the beginning of life

Total Energy is measured under specific condition from LGC(0.3CCCV/0.3CC)

1) Value for Battery Cell Only (Depth of Discharge 90%). Actual usable energy at the AC output may vary by condition, such as the inverter efficiency and temperature.

2) Peak Current excludes repeated short duration (less than 3 sec.) of current pattern.

3) LG Chem recommends 2.2kW for maximum battery lifetime.



### 3.1 RESU LV (48V)

### 3.1.3 RESU10 (v1.5)

### Features

RESU10 battery pack, designed for photovoltaic systems, can be easily connected with other models to expand its energy capacity. With RESU Plus, RESU3.3/6.5/10 can be "cross-connected" with each other.

RESU Plus is an expansion kit specially designed for 48V models. Number of expandable battery units : up to 2EA

Easy and Flexible installation

- : Easy to wall mount or install on floor
- : Wide range of inverters available
- Proven Safety and 10 year warranty
- Compact size and space saving



	Width	452 mm (17.8")	
Dimensions	Height	484 mm (19.0'')	
	Depth	227 mm ( 8.9")	
Weight		75 kg (165.3lbs)	



# 3.1 RESU LV (48V)

### 3.1.3 RESU10 (v1.5)

#### **Electrical Characteristics**

Total Energy Capacity	9.8 kWh
Usable Energy Capacity <sup>1)</sup>	8.8 kWh
Battery Capacity	189 Ah
Voltage Range	42.0 to 58.8 V $_{\text{DC}}$
Nominal Voltage	51.8 V <sub>DC</sub>
Max. Charge/Discharge Current	119A
Peak Current <sup>2)</sup>	166.7A for 3 sec.
Max. Charge/Discharge Power <sup>3)</sup>	5.0kW
Peak Power <sup>2)</sup>	7.0kW for 3 sec.
Battery Pack Round-Trip Efficiency	>95% (under specific condition)
Communication Interface	CAN 2.0B
DC Disconnect	Circuit Breaker, Contactor, Fuse

#### **Operating Conditions**

Installation Location	Indoor / Outdoor (Stand / Wall-Mounted)
Operating Temperature	-10 to 50°C
Operating Temperature (Recommended)	15 to 30°C
Storage Temperature	-30 to 60°C : ~7 days -20 to 45°C : ~ 6 months
Humidity	5% to 95%
Altitude	Max. 2,000m
Cooling Strategy	Natural Convection
	·

#### Certification

Safety	Cell Battery Pack	UL1642 CE / RCM / FCC / TUV (IEC 62619) / UL1973
Emissions		IEC61000-6-1, IEC61000-6-3
Hazardous Materials Classification		Class 9
Transportation		UN38.3
Ingress Rating		IP55

\* Test Conditions - Temperature 25°C, at the beginning of life

\* Total Energy is measured under specific condition from LGC(0.3CCCV/0.3CC)

1) Value for Battery Cell Only (Depth of Discharge 90%). Actual usable energy at the AC output may vary by condition, such as the inverter efficiency and temperature.

2) Peak Current excludes repeated short duration (less than 3 sec.) of current pattern.

3) LG Chem recommends 3.3kW for maximum battery lifetime.





### 3.1 RESU LV (48V)

### 3.1.4 RESU13 (v1.1)

### Features

.

. ...

. ..

- Number of expandable battery units : up to 2EA
- Emergency Power Back-up
- Easy and Flexible installation
  - : Easy to wall mount or install on floor
  - : Wide range of inverters available
- □ Proven Safety and 10 year warranty
- $\hfill\square$  Compact size and space saving



Mechanical Characteristic	S		
	Width	452 mm (17.8")	
Dimensions	Height	626 mm (24.7")	
	Depth	227 mm ( 8.9")	
Weight		98.5 kg (217.2lbs)	
Weight		98.5 kg (217.2lbs)	

# 3.1 RESU LV (48V)

### 3.1.4 RESU13 (v1.1)

#### **Electrical Characteristics**

Total Energy Capacity	13.1 kWh
Usable Energy Capacity <sup>1)</sup>	12.4 kWh
Battery Capacity	252 Ah
Voltage Range	42.0 to 58.8 V <sub>DC</sub>
Nominal Voltage	51.8 V <sub>DC</sub>
Max. Charge/Discharge Current	119A
Peak Current <sup>2)</sup>	166.7A for 3 sec.
Max. Charge/Discharge Power	5.0kW
Peak Power <sup>2)</sup>	7.0kW for 3 sec.
Peak Power for backup mode	11.0kW for 3 sec.
Battery Pack Round-Trip Efficiency	>95% (under specific condition)
Communication Interface	CAN 2.0B
DC Disconnect	Circuit Breaker, Contactor, Fuse

#### **Operating Conditions**

Installation Location	Indoor / Outdoor (Stand / Wall-Mounted)
Operating Temperature	-10 to 50°C
Operating Temperature (Recommended)	15 to 30°C
Storage Temperature	-30 to 60°C : ~7 days -20 to 45°C : ~ 6 months
Humidity	5% to 95%
Altitude	Max. 2,000m
Cooling Strategy	Natural Convection

#### Certification

Safety	Cell Battery Pack	UL1642 CE / RCM / TUV (IEC 62619) / FCC
EMC		IEC61000-6-1, IEC61000-6-3
Hazardous Materials Classification		Class 9
Transportation		UN38.3
Ingress Rating		IP55

\* Test Conditions - Temperature 25°C, at the beginning of life

Total Energy is measured under specific condition from LGC(0.3CCCV/0.3CC)

1) Value for Battery Cell Only (Depth of Discharge 95%). Actual usable energy at the AC output may vary by condition, such as the inverter efficiency and temperature.

2) Peak Current excludes repeated short duration (less than 3 sec. of current pattern).



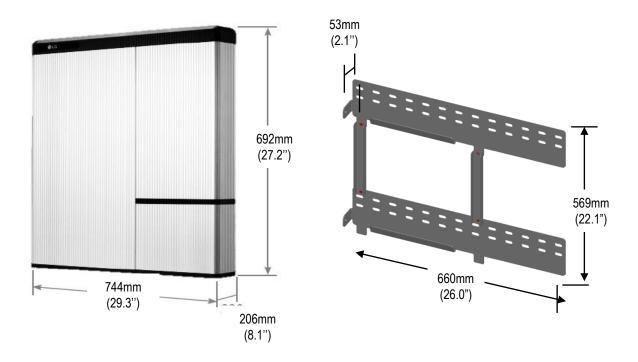


### 3.2 RESU HV (400V)

### 3.2.1 RESU7H \_ Type-R (v4.2)

#### Features

- Emergency Power Back-up
- Compact size and space saving
- U Wide range of inverters available for matching
- Wall mounting installation
- Deriven safety and 10 year warranty



Dimensions	Width Height	744 mm (29.3") 692 mm (27.2")
	Depth	206 mm ( 8.1")
Weight		75kg (165.4lbs)



### 3.2 RESU HV (400V)

### 3.2.1 RESU7H \_ Type-R (v4.2)

#### **Electrical Characteristics**

Total Energy Capacity 1)		7.0 kWh @25°C (77°F), Beginning of Life
Usable Energy Capacity <sup>1)</sup>		6.6 kWh @25°C (77°F)
Battery Capacity		63 Ah
Voltage Range	Charge	400 to 450 V $_{DC}$
	Discharge	350 to 430 V <sub>DC</sub>
Absolute Max. Voltage		520 V <sub>DC</sub>
Max. Charge/Discharge Current		8.5A@420V / 10.0A@350V
Max. Charge/Discharge Power 2)		3.5kW
Peak Power (only discharging) <sup>3)</sup>		5kW for 5 sec.
Peak Current (only discharging)		13.5A@370V for 5 sec.
Communication Interface		RS485
DC Disconnect		Circuit Breaker, 25A, 600V rating
Connection Method		Spring Type Connector
User interface		LEDs for Normal and Fault operation
Operating Conditions		
Installation Location		Indoor / Outdoor (Wall-Mounted)
Operating Temperature		14 to 113°F (-10 to 45°C)
Operating Temperature (Recommended)		59 to 86°F (15 to 30°C)
Storage Temperature		-22 to 131°F (-30 to 55°C)
Humidity		5% to 95%
Altitude		Max. 6,562ft (2,000m)

Cooling Strategy Noise Emission

#### Certification

Safety	Cell Battery Pack	UL1642 CE / RCM / TUV (IEC 62619)
Emissions		FCC
Hazardous Materials Classification		Class 9
Transportation		UN38.3 (UNDOT)
Ingress Rating		IP55

Natural Convection

< 40 dBA

\* Test Conditions - Temperature 25°C, at the beginning of life

Total Energy is measured under specific condition from LGC(0.3CCCV/0.3CC)

※ DC/DC Discharge Efficiency 94.5% @ 2.3kW

1) Value for Battery Cell Only (Depth of Discharge 95%). Actual usable energy at the AC output may vary by condition, such as the battery converter, inverter efficiency and temperature.

2) LG Chem recommends 2.1kW for maximum battery lifetime

3) Peak Current excludes repeated short duration (less than 5 sec. of current pattern).

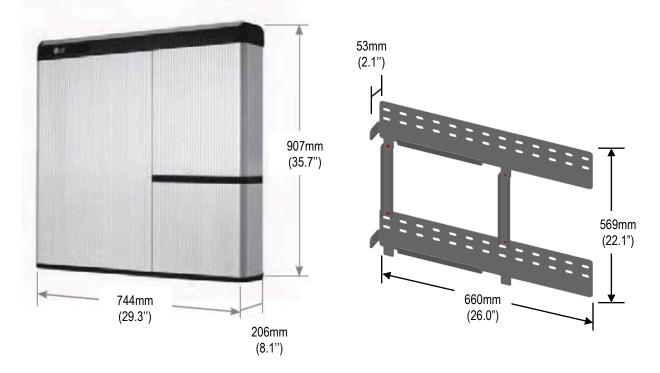
### 3.2 RESU HV (400V)

### 3.2.2 RESU7H\_ Type-C (v4.2)

# **(LG Chem**

### Features

- Emergency Power Back-up
- Compact size and space saving
- □ Matched with SMA Sunny Boy Storage models
- □ Wall mounting installation
- Proven safety and 10 year warranty



	Width	744mm (29.3")
Dimensions	Height	907mm (35.7")
	Depth	206mm ( 8.1")
Weight		87kg (191.8lbs)

### 3.2 RESU HV (400V)

### 3.2.2 RESU7H\_ Type-C (v4.2)

Electrical Characteristics	
Total Energy Capacity 1)	
Usable Energy Capacity <sup>1)</sup>	

Usable Energy Capacity 1)		6.6 kWh @25°C (77°F)
Battery Capacity		63 Ah
Veltage Denge	Charge	468 to 550 V <sub>DC</sub>
Voltage Range	Discharge	430 to 507 V <sub>DC</sub>
Absolute Max. Voltage		570 V <sub>DC</sub>
Max. Charge/Discharge Current		7.5A@467V / 8.1A@427V
Max. Charge/Discharge Power <sup>2)</sup>		3.5kW
Peak Power (only discharging) 3)		5kW for 10 sec.
Peak Current (only discharging)		11.6A@430V for 10 sec.
Communication Interface		CAN
DC Disconnect		Circuit Breaker, 25A, 600V rating
Connection Method		Spring Type Connector
User interface		LEDs for Normal and Fault operation

7.0 kWh @25°C (77°F), Beginning of Life

#### **Operating Conditions**

Installation Location	Indoor / Outdoor (Wall-Mounted)
Operating Temperature	14 to 113°F (-10 to 45°C)
Operating Temperature (Recommended)	59 to 86°F (15 to 30°C)
Storage Temperature	-22 to 131°F (-30 to 55°C)
Humidity	5% to 95%
Altitude	Max. 6,562ft (2,000m)
Cooling Strategy	Natural Convection
Noise Emission	< 40 dBA

#### Certification

Cafat	Cell	UL1642
Safety	Battery Pack	CE / RCM / TUV (IEC 62619)
Emissions		FCC
Hazardous Materials Classification		Class 9
Transportation		UN38.3 (UNDOT)
Ingress Rating		IP55

\* Test Conditions - Temperature 25°C, at the beginning of life

\* Total Energy is measured under specific condition from LGC(0.3CCCV/0.3CC)

1) Value for Battery Cell Only (Depth of Discharge 95%). Actual usable energy at the AC output may vary by condition, such as the battery converter, inverter efficiency and temperature.

2) LG Chem recommends 2.1kW for maximum battery lifetime

3) Peak Current excludes repeated short duration (less than 5 sec. of current pattern).

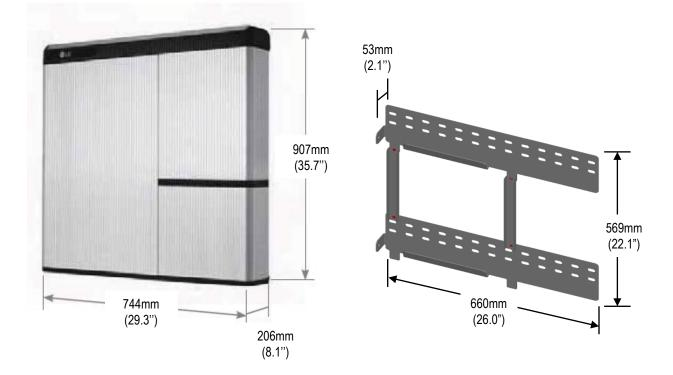


### 3.2 RESU HV (400V)

### 3.2.3 RESU10H\_ Type-R (v4.2)

### Features

- Emergency Power Back-up
- $\hfill\square$  Compact size and space saving
- U Wide range of inverters available for matching
- □ Wall mounting installation
- Deriven safety and 10 year warranty



Mechanical Characteristics			
	Width	744 mm (29.3")	
Dimensions	Height	907 mm (35.7")	
	Depth	206 mm ( 8.1")	
Weight		97 kg (214lbs)	





# 3.2 RESU HV (400V)

### 3.2.3 RESU10H\_ Type-R (v4.2)

Electrical Characteristics			
Total Energy Capacity <sup>1)</sup>		9.8 kWh @25°C (77°F), Beginning of Life	
Usable Energy Capacity <sup>1)</sup>		9.3 kWh @25°C (77°F)	
Battery Capacity		63 Ah	
Voltage Range	Charge	400 to 450 V $_{\text{DC}}$	
Voltage Ivalige	Discharge	350 to 430 V $_{DC}$	
Absolute Max. Voltage		520 V <sub>DC</sub>	
Max. Charge/Discharge Current		11.9A@420V / 14.3A@350V	
Max. Charge/Discharge Power <sup>2)</sup>		5kW	
Peak Power (only discharging) <sup>3)</sup>		7kW for 10 sec.	
Peak Current (only discharging)		18.9A@370V for 10 sec.	
Communication Interface		RS485	
DC Disconnect		Circuit Breaker, 25A, 600V rating	
Connection Method		Spring Type Connector	
User interface		LEDs for Normal and Fault operation	
Operating Conditions			
Installation Location		Indoor / Outdoor (Wall-Mounted)	
Operating Temperature		14 to 113°F (-10 to 45°C)	
Operating Temperature (Recommended)		59 to 86°F (15 to 30°C)	
Storage Temperature		-22 to 131°F (-30 to 55°C)	
Humidity		5% to 95%	
Altitude		Max. 6,562ft (2,000m)	
Cooling Strategy		Natural Convection	

#### Certification

Noise Emission

Safety	Cell Battery Pack	UL1642 UL1973 / CE / RCM / TUV (IEC 62619)	
Emissions		FCC	
Hazardous Materials Classification		Class 9	
Transportation		UN38.3 (UNDOT)	
Ingress Rating		IP55	

< 40 dBA

\* Test Conditions - Temperature 25°C, at the beginning of life

\* Total Energy is measured under specific condition from LGC(0.3CCCV/0.3CC)

1) Value for Battery Cell Only (Depth of Discharge 95%). Actual usable energy at the AC output may vary by condition, such as the battery converter, inverter efficiency and temperature.

2) LG Chem recommends 3.3kW for maximum battery lifetime

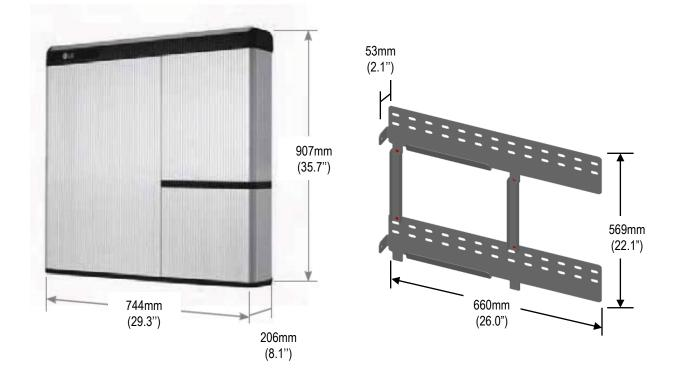
3) Peak Current excludes repeated short duration (less than 10 sec. of current pattern).

### 3.2 RESU HV (400V)

### 3.2.4 RESU10H\_ Type-C (v4.2)

### Features

- Emergency Power Back-up
- Compact size and space saving
- □ Matched with SMA Sunny Boy Storage models
- □ Wall mounting installation
- Deriven safety and 10 year warranty



	Width	744 mm (29.3")	
Dimensions	Height	907 mm (35.7")	
	Depth	206 mm ( 8.1")	
Weight		99.8 kg (220lbs)	





### 3.2 RESU HV (400V)

### 3.2.4 RESU10H\_ Type-C (v4.2)

#### **Electrical Characteristics**

Total Energy Capacity <sup>1)</sup>		9.8 kWh @25°C (77°F), Beginning of Life	
Usable Energy Capacity <sup>1)</sup>		9.3 kWh @25°C (77°F)	
Battery Capacity		63 Ah	
Voltage Range		468 to 550 V $_{DC}$ 430 to 507 V $_{DC}$	
Absolute Max Valtage	Discharge	570 V <sub>DC</sub>	
Absolute Max. Voltage			
Max. Charge/Discharge Current		10.7A@467V / 11.7A@427V	
Max. Charge/Discharge Power <sup>2)</sup>		5kW	
Peak Power (only discharging) <sup>3)</sup>		7kW for 10 sec.	
Peak Current (only discharging)		16.3A@430V for 10 sec.	
Communication Interface		CAN	
DC Disconnect		Circuit Breaker, 25A, 600V rating	
Connection Method		Spring Type Connector	
User interface		LEDs for Normal and Fault operation	
Operating Conditions			
Installation Location		Indoor / Outdoor (Wall-Mounted)	
Operating Temperature		14 to 113°F (-10 to 45°C)	
Operating Temperature (Recommended)		59 to 86°F (15 to 30°C)	
Storage Temperature		-22 to 131°F (-30 to 55°C)	
Humidity		5% to 95%	
Altitude		Max. 6,562ft (2,000m)	
Cooling Strategy		Natural Convection	

#### Certification

Noise Emission

Safety	Cell Battery Pack	UL1642 UL1973 / CE / RCM / TUV (IEC 62619)
Emissions		FCC
Hazardous Materials Classification		Class 9
Transportation		UN38.3 (UNDOT)
Ingress Rating		IP55

< 40 dBA

\* Test Conditions - Temperature 25°C, at the beginning of life

Total Energy is measured under specific condition from LGC(0.3CCCV/0.3CC)

- 1) Value for Battery Cell Only (Depth of Discharge 95%). Actual usable energy at the AC output may vary
- by condition, such as battery converter, inverter efficiency and temperature.

2) LG Chem recommends 3.3kW for maximum battery lifetime

3) Peak Current excludes repeated short duration (less than 10 sec. of current pattern).

# 4. Deep Discharged Battery & Charging Caution Letter



#### Dear Valued Customers,

LG Chem would like to thank you for you for choosing RESU and your confidence in LG Chem as your battery supplier. As market leaders we have an ongoing committed to providing a safe, reliable and quality residential storage solutions.

Since 2015 we have seen a rapid increase of installations of RESU batteries globally and in some cases, we are seeing an increase of RESU HV (Type-R) batteries installed prior to 2019 that have become deep discharged (drained/over-discharged) LG Chem has addressed this potential concern for all new production RESU HV (Type R) batteries since late 2018 by adding a new smart BMS controlled breaker for additional protection.

Since 2017 LG Chem has notified the market with bulletins, product stickers and updated user manuals explaining the ways to protect already installed batteries from potentially becoming deep discharged.

This letter serves a reminder to installers and also the system owners of how to ensure this models battery is not deep discharged in a protection mode due to the Auxiliary (AUX) power drawing small amounts of energy over time during a system fault state stopping the system's ability to charge the battery.

#### Reminder

The Battery **DC/DC Circuit Breaker must be turned OFF first** and then importantly the **AUX Power switch turned OFF second** for any of the below cases immediately then contact your installer or LG Chem to resolve the fault.

#### Potential States where system must be turned off

- · System not operating immediately after installation and commissioning test
- Battery DC/DC Circuit Breaker (CB) is automatically tripped by fault diagnosis
- DCDC Converter Link Overvoltage (Ex. inverter error code: 3 or 8)
- Communication fault between the inverter and the battery. (Ex. error code : 3x6b)
- · Failure of remote firmware update
- · Failure of an inverter or PV system
- · In case of turn off the battery for any other reasons
- · If the battery cannot be installed for more than 6 months after the battery production date

This guide covers units with the AUX switch with production serial numbers in the table below.

Product (Type-R)	Production Before	Battery Serial No. below than
RESU10H Primary	September 17th 2018	R15563P3SSEG1 <b>180917</b> 9045
RESU10H Secondary	October 10th 2018	R15563P3SSEG21810109001
RESU7H	September 19th 2018	R11163P3SSEG11809199001

# 4. Deep Discharged Battery & Charging Caution Letter



#### Instructions to prevent deep discharged battery

To prevent deep discharged battery, when the RESU battery is not in use after installation, please turn off the Circuit Breaker(CB) first and then be sure to turn the AUX POWER switch off afterwards. Even if the Circuit Breaker(CB) is automatically tripped, the AUX POWER switch must be turned off manually.

Also, ensure that the battery must be installed and operated within six months of the date of production.


Please follow the procedure below to prevent deep discharged battery. We recommend contacting your certified RESU installer for guidance on how to turn off the AUX switch.

#### <How to turn off AUX POWER switch>


- 1) Turn OFF the inverter and system AC & DC isolators
- 2) Open the RESU front door by releasing the 2 child proof latches on the right-hand side of the unit.



3) Open the wiring box cover (about 2~10 degress) and pull to remove it.



4) Turn off the Circuit Breaker (CB) first and then be sure AUX POWER switch off afterwards.



# 4. Deep Discharged Battery & Charging Caution Letter



#### LG Chem guideline for charging battery

 Manual charge is possible for the RESU HV batteries only if the measured voltage is higher than the values mentioned in the table below.

RESU7H	RESU10H
60V	84V

- LG Chem requires suitably qualified electricians to be trained with use of the battery charger prior to performing manually charging of RESUs and follow our strict procedures.
- Please contact LG Chem prior to any manually charging of a RESU battery.
- Only a charger supplied or approved by LG Chem can be used. Do not use a custom built or individually purchased charger.
- For manual charging do not charge the battery overnight.
- Please be aware that charger settings are different for RESU7H and RESU10H and the Voltage & current controller of the charger shall be blocked to prevent potential safety concerns with wrong value setting.
- IF you find any swollen cell, please contact LG Chem immediately.

Regional contact point of LG Chem Service

HQ (KOR) / Other Regions		essservice@lgchem.com
United States	+1 888 375 8044	CSNorthAmericaESS@lgchem.com
EUROPE / UK (EXCEPT ITALY)	+49 (0)6196 5719 660	lgchem@e-service48.de
Italy	+39 (0)2 9475 9742	lgchemresu@kndpoweritalia.com
Australia / New Zealand	+61 1300 178 064	essserviceau@lgchem.com

We thank you for your support while we continue to improve our RESU support service.

Sincerely yours, 30th of January, 2019

 $\label{eq:linear} \mathsf{LG} \ \mathsf{Chem} \ \mathsf{HQ} \ \mathsf{ESS} \ \mathsf{Customer} \ \mathsf{Service} \ \mathsf{Team} \ \mathsf{Leader}$ 

Yunseong Hwang

X,mo